### Community Survey, 2019 Triangle Region



#### Introduction

- Sample:
  - The sample on which this report is based is a random sample of 1,202 adults in the three county area.
  - The sample is stratified by county. This means that it includes three separate samples, 500 responses from Wake County, 400 from Durham County, and 302 from Orange County.
  - The results are weighted to reflect the different adult (eighteen and older) populations of the three counties for county, age, and sex of the population eighteen years of age or older.
- Difference from passenger surveys
  - Unlike the passenger surveys, the sample used for a community survey is based on a sample of all community households, not transit riders.
  - In a passenger survey all respondents are transit riders and we are more likely to encounter frequent than infrequent riders because they are on the buses more often.
  - A household survey finds mostly non-transit users but when it happens to find transit users, it finds them without regard to the frequency with which they use the buses.



#### Six Topics Today

- 1. Current transit use
- 2. Awareness of transit services
- 3. Awareness of transit improvement plans
- 4. Perceptions of Public Transit and of Benefits of Improvement
- 5. Attitudes Toward Tax Funding of Public Transportation Improvements
- 6. Public Transportation Market Profile

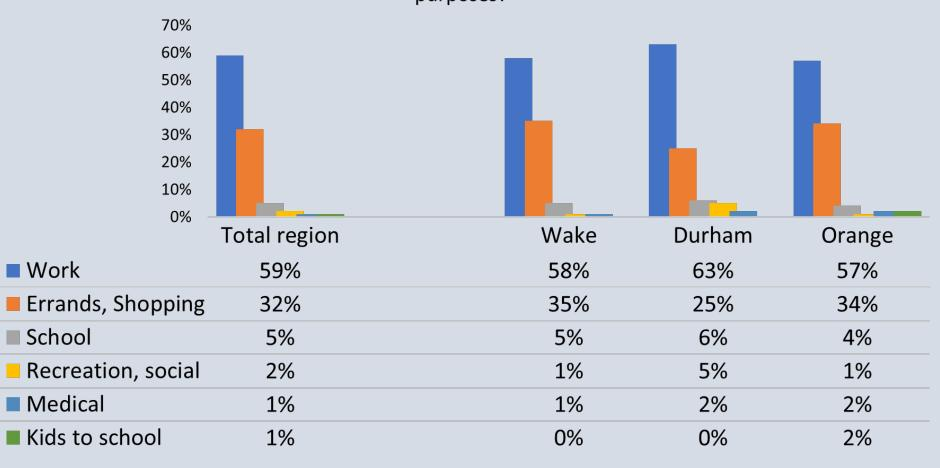


### 1. Current Transit Use



### Usual Purpose of Most Frequent Local Trip

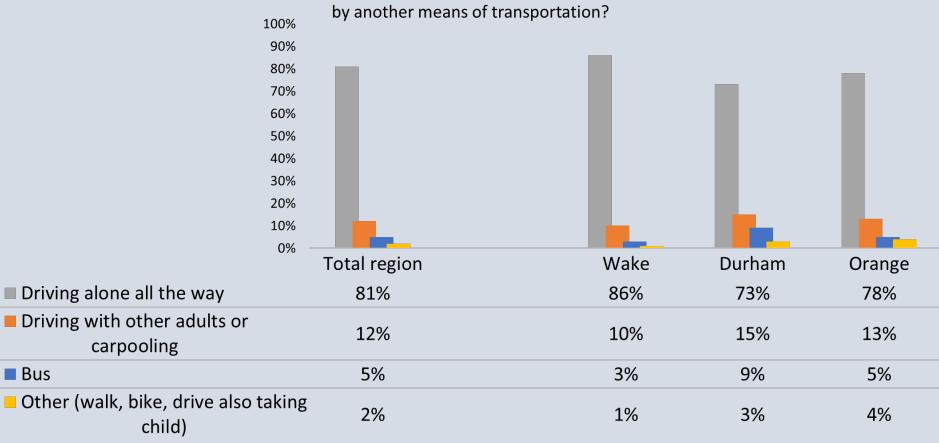
Q3. I'd like you to think for a moment about the local trip you make most often during a typical week. Is that to go to work, go to school, do errands or other purposes?





#### Current Mode Used for Most Frequent Local Trip

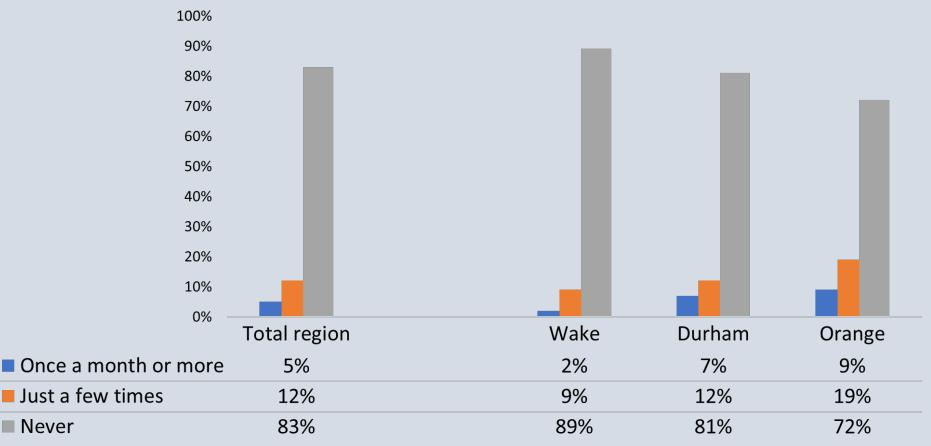
Q4 How have you most often made that trip in the past twelve months? By driving by yourself all the way, by driving with other adults, by using public transit all or part of the way, walking all the way, or





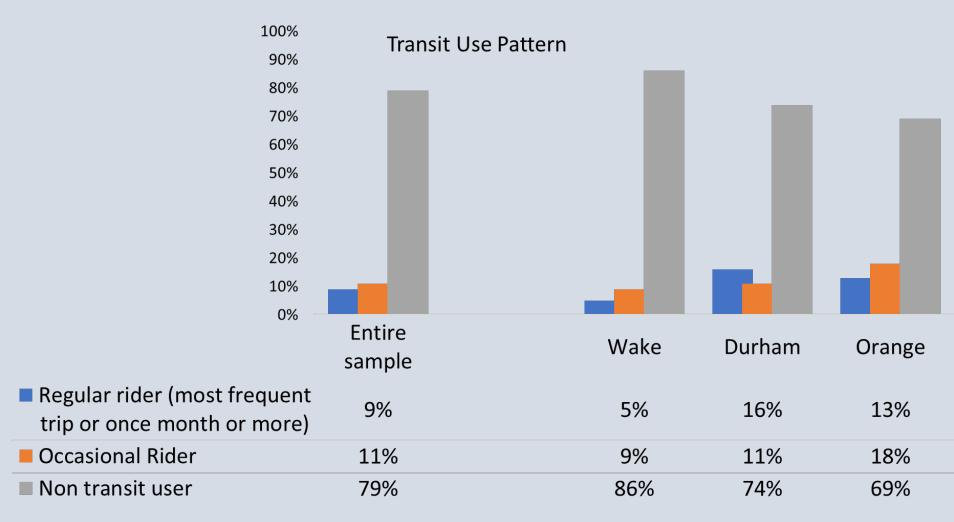
#### Use of Public Transportation by Those (95%) Who Do Not Use Public Transportation for Their Most Frequent Trip

Q5 In the past year have you used the buses of one of the several transit systems in the Triangle region, once a month or more, just a few times or never? (Includes only those who do *not* use transit for most local trips)



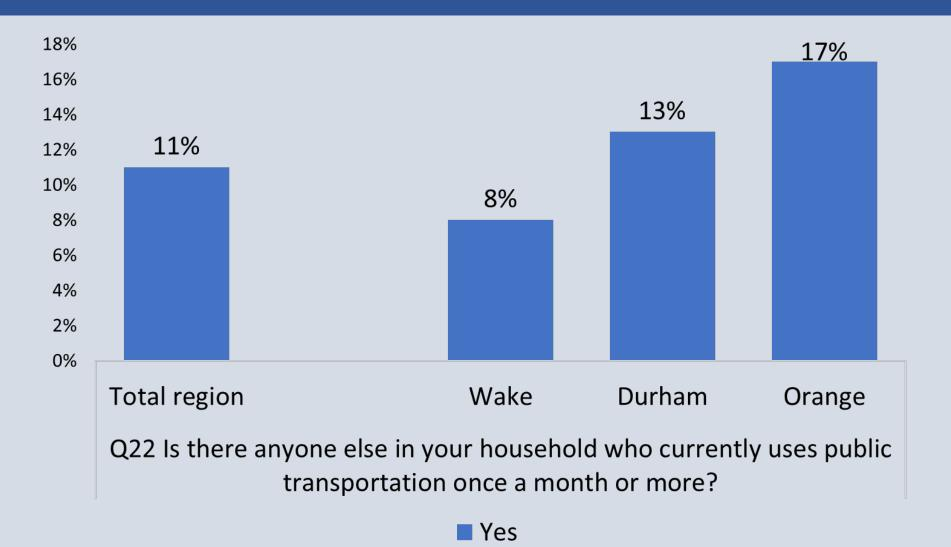


#### Overall level of Transit Use



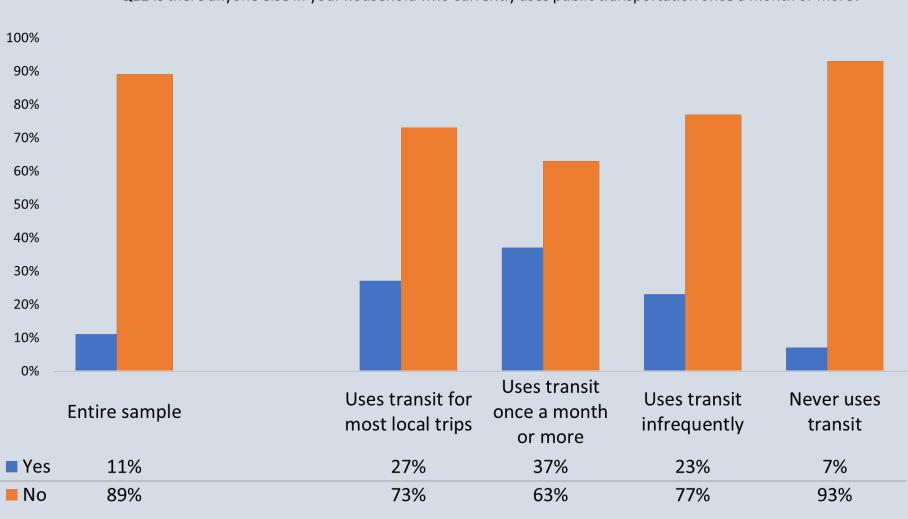


#### Other in Household Who Uses Public Transportation





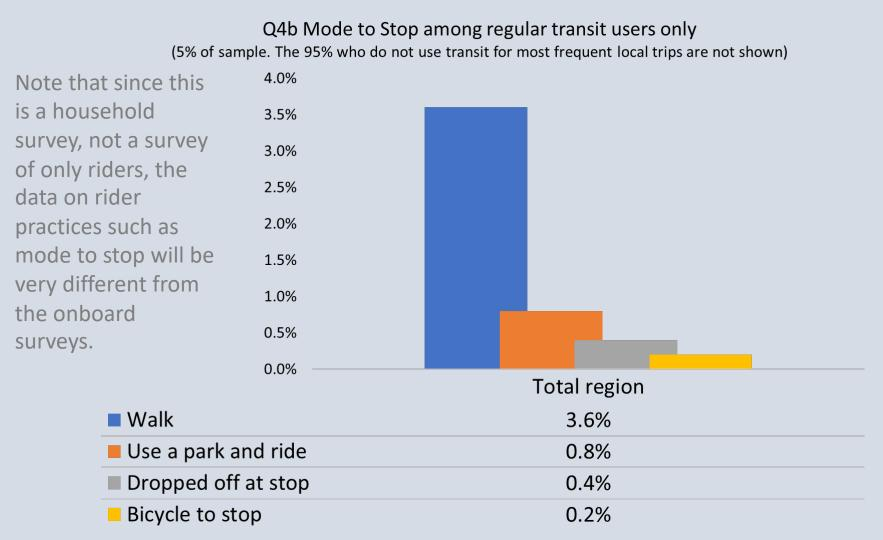
#### Other in Household Who Uses Public Transportation



Q22 Is there anyone else in your household who currently uses public transportation once a month or more?



#### Mode to Stop Among Regular Transit Users

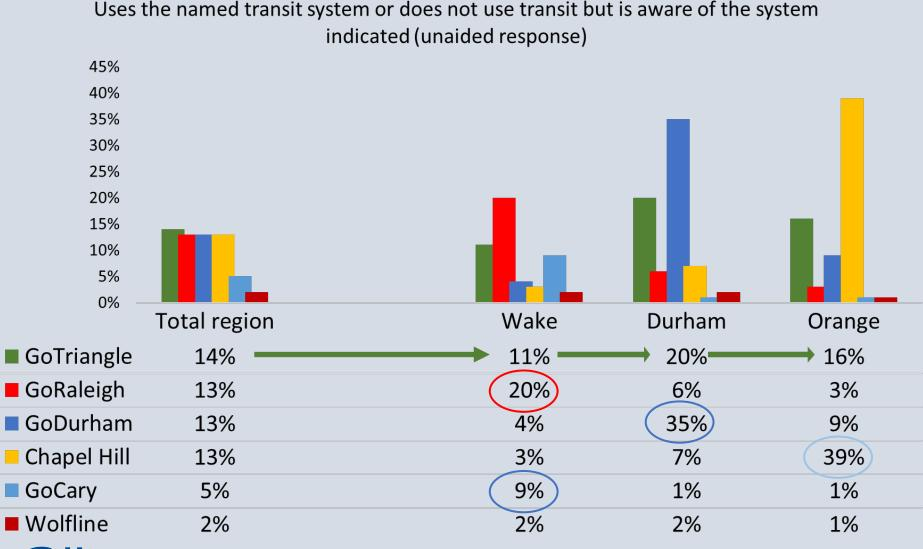




### 2. Awareness of Local Transit Systems

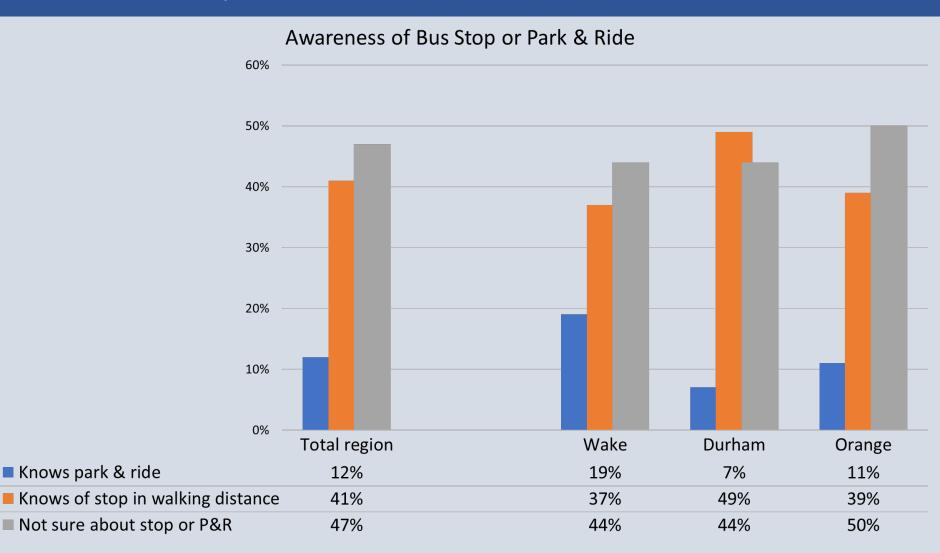


#### Awareness: Unaided Recall of the Names of Local Transit Systems [Current customers plus others who are aware of the systems]



Triangle Region Community Survey

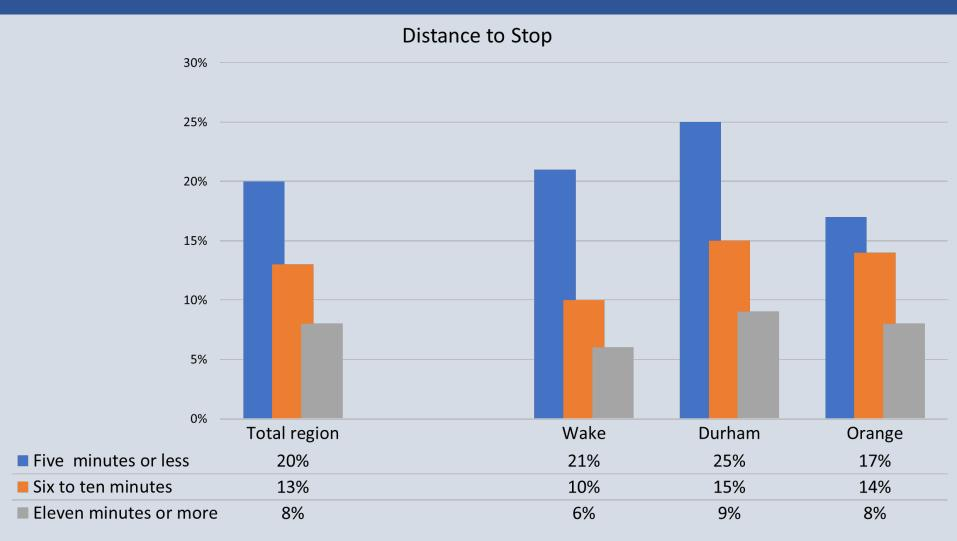
#### Awareness: Knowing about Bus Stops [Non-transit users only]





#### **Distance to Bus Stop**

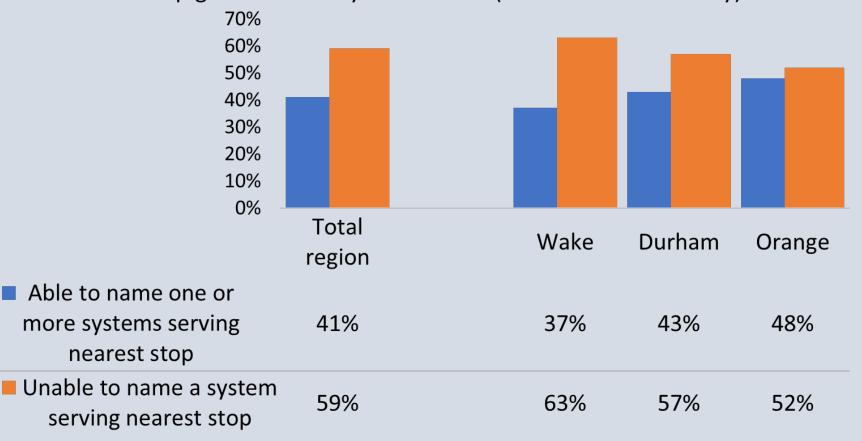
(Chart includes only those aware of a stop in walking distance)





# Awareness: Which Bus System(s) Serve the Stop?

Q9 Able to name one or more bus sytems that serve the nearest stop given a list of system names (Non-transit users only)

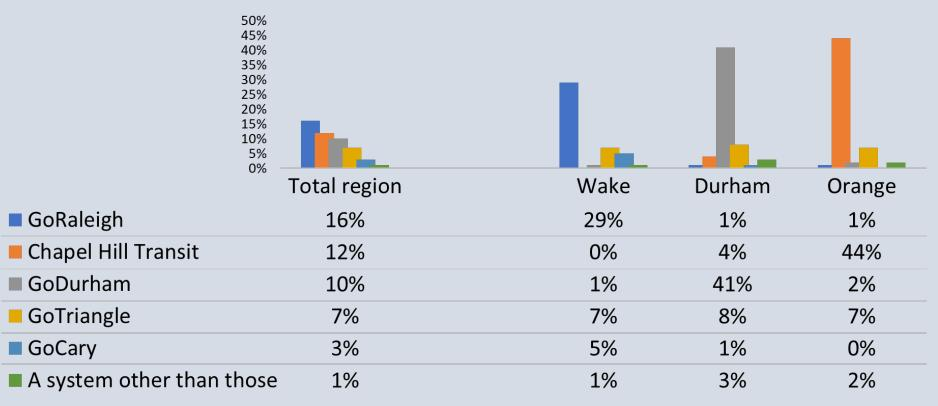




### Awareness of Bus system(s) Serving Nearest Bus Stop

[Non-transit users only; Aided awareness]

Q9 Which bus system or systems provide service at that bus stop, GoRaleigh, GoDurham, GoTriangle, GoCary or Chapel Hill Transit? (Non-transit users only)

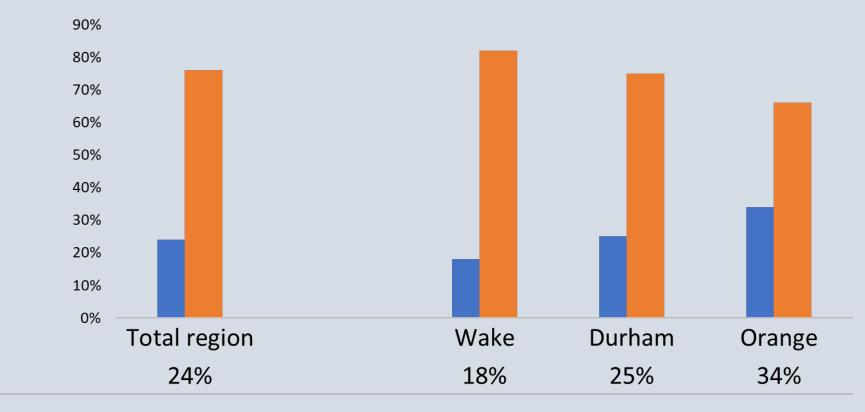




#### Awareness: Knowing Which Bus to Take for Most Frequent Local Trip [Non-transit users only]

Q10 Also, do you happen to know what bus you would need to take from that stop to get to ...

[work, shopping, school, etc. - purpose named in Q3]





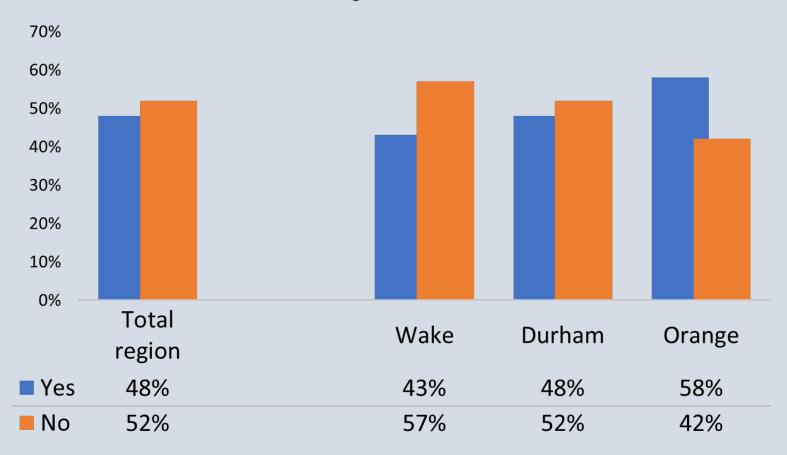
Yes

### 3. Awareness of Transit Improvement Plans



#### Awareness of Transit Improvement Plans

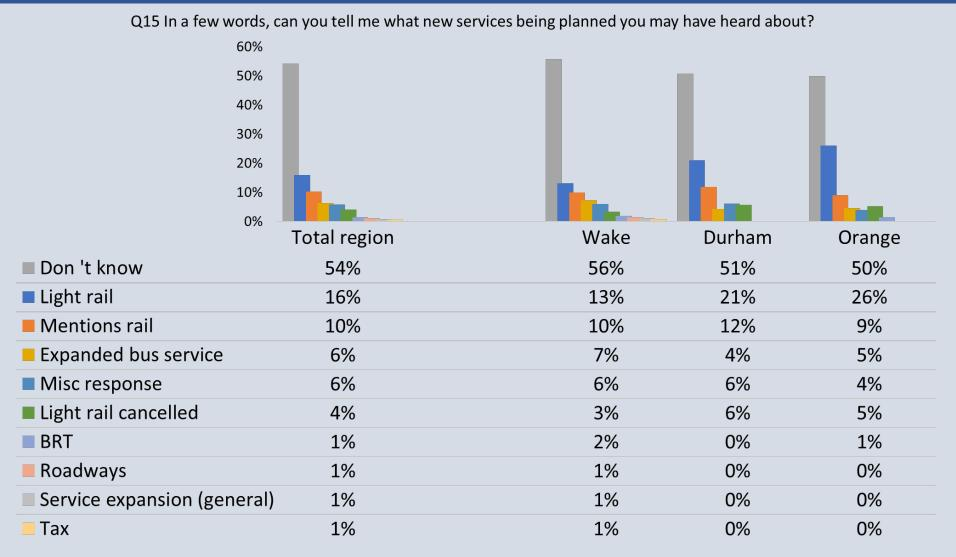
Q14 Have you heard or read about any plans to improve public transit services in the Triangle Region which consists of Wake, Durham, and Orange counties?





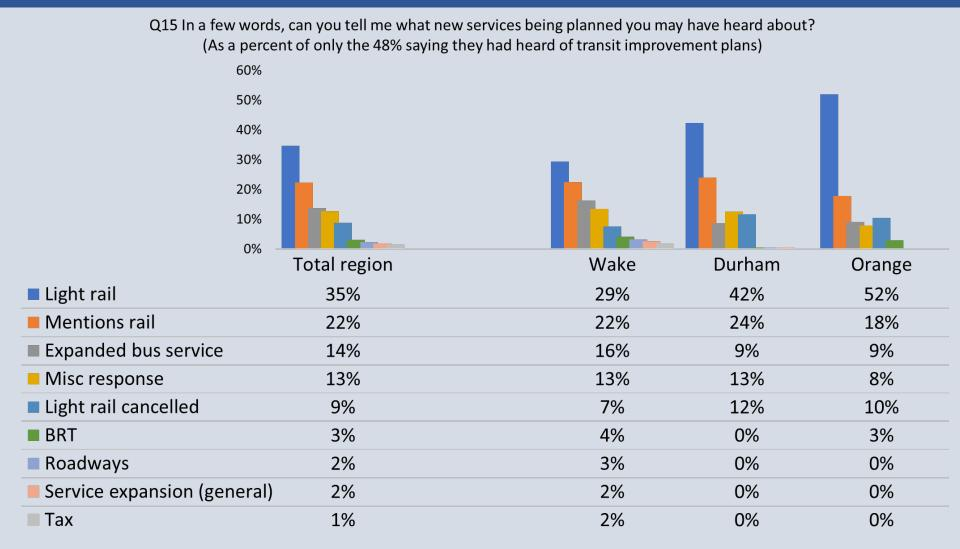
Triangle Region Community Survey

## Respondents' Descriptions of What They Know of Plans





## Respondents' Descriptions of What They Know of Plans





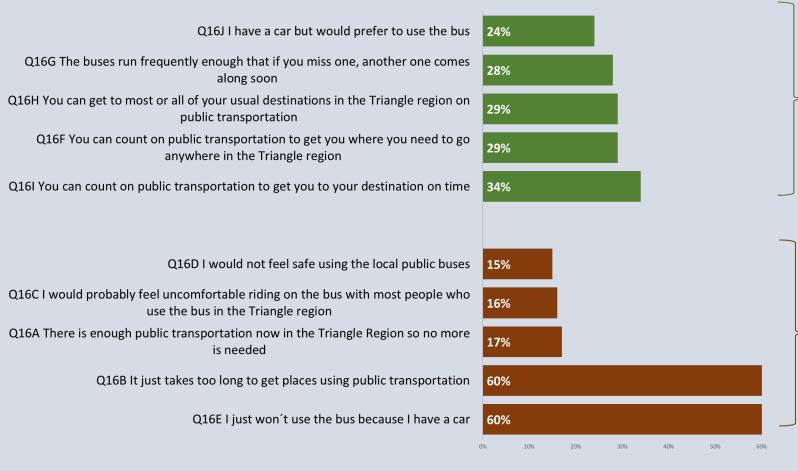
## 4. Perceptions of Public Transit and of Benefits of Improvement

Community Benefit to the region
Personal benefit



#### **Attitudes Toward Public Transportation**

Attitudes toward public transportation in the Triangle Region Percent who agree with the statements







**Statements** 

public

negative toward

transportation

### Detail of Pro/Anti Transit Attitudes

		Wake	Durham	Orange	Total region
Q16F You can	count on public tran	sportation	to get you	where you	need to go
anywhere in t	he Triangle region				
	Agree strongly	5%	5%	3%	4%
	Agree	23%	29%	23%	25%
	Disagree	30%	33%	41%	34%
	Disagree strongly	23%	15%	22%	21%
	Not sure	19%	17%	10%	17%
	es run frequently er	nough that	if you miss	s one, anoth	ner one comes
along soon	Agree strongly	3%	3%	6%	4%
	Agree	22%	27%		24%
	Disagree	22%	27%		24%
	Disagree strongly	13%	8%		11%
	Not sure	40%	34%	32%	37%
Q16H You can public transpo	get to most or all of	your usual	destinatio	ons in the Ti	riangle region on
public transpo					
	Agree strongly	3%	7%		4%
	Agree	23%	30%	23%	25%
	Disagree	31%	28%	35%	31%
	Disagree strongly	22%	17%	23%	21%
	Not sure	21%	17%	16%	19%

#### Q16I You can count on public transportation to get you to your destination on time

Agree strongly	2%	3%	4%	3%
Agree	28%	30%	37%	31%
Disagree	27%	30%	26%	28%
Disagree strongly	9%	9%	6%	8%
Not sure	34%	27%	27%	31%

#### Q16J I have a car but would prefer to use the bus

Agree strongly	4%	7%	9%	6%
Agree	14%	19%	24%	18%
Disagree	54%	46%	48%	50%
Disagree strongly	23%	23%	9%	20%
Not sure	5%	5%	10%	7%



O16A There is a	enough public trans	Wake	Durham now in the	Orange Triangle Re	Total region gion so no more
is needed					0
A	Agree strongly	3%	4%	5%	4%
ŀ	Agree	12%	12%	13%	13%
[	Disagree	36%	39%	36%	37%
[	Disagree strongly	31%	26%	34%	31%
1	Not sure	17%	18%	11%	16%
Q16B It just tak	es too long to get p	laces using	g public tra	nsportation	
ŀ	Agree strongly	20%	23%	16%	20%
ŀ	Agree	40%	40%	41%	40%
[	Disagree	19%	19%	22%	20%
[	Disagree strongly	3%	4%	5%	4%
1	Not sure	18%	14%	16%	17%

#### $\ensuremath{\mathsf{Q16C}}\xspace$ I would probably feel uncomfortable riding on the bus with most people

#### who use the bus in the Triangle region

Agree strongly	3%	6%	3%	4%
Agree	13%	11%	9%	12%
Disagree	47%	47%	44%	46%
Disagree strongly	28%	28%	41%	31%
Not sure	9%	8%	3%	7%

#### Q16D I would not feel safe using the local public buses

Agre	e strongly	4%	7%	4%	5%
Agre	e	11%	12%	7%	10%
Disa	gree	53%	50%	43%	50%
Disa	gree strongly	26%	22%	39%	28%
Not	sure	7%	9%	6%	7%

#### Q16E I just won't use the bus because I have a car

Agree strongly	26%	22%	11%	22%
Agree	41%	34%	35%	38%
Disagree	25%	31%	31%	28%
Disagree strongly	6%	11%	16%	10%
Not sure	2%	2%	7%	3%

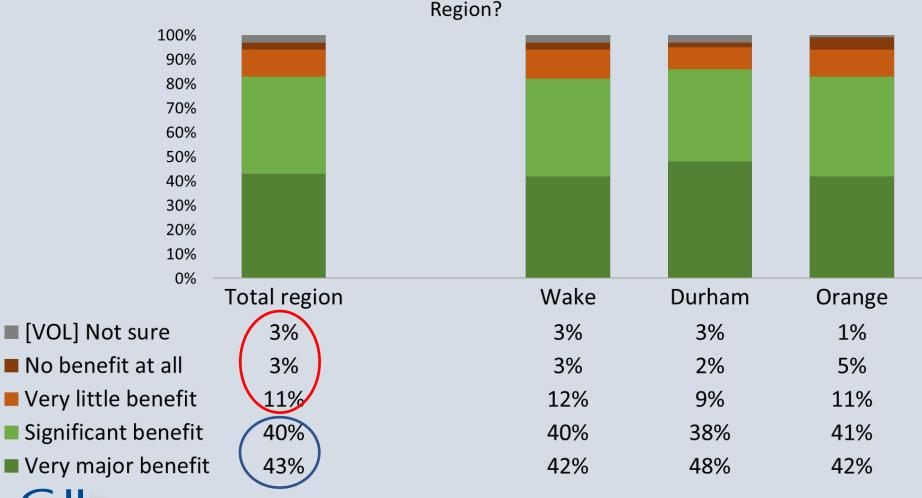
#### Information about Major Transit Improvements

- The next questions I will ask you involve major changes being made in public transportation services in the Triangle region.
- (1) One change is bus service running more often, to more places, for more hours a day and more days a week.
- (2) A second change is a new type of service called "Bus Rapid Transit" in which buses run fast in their own lanes separate from traffic. They stop at special sheltered stations rather than usual bus stops. Currently, Bus Rapid Transit is being planned in Raleigh and Chapel Hill.
- (3) The third change is to provide peak hour commuter trains that would run between Garner and Durham through Cary, Raleigh, and Research Triangle Park



### Transit Improvements and Community Benefit

Q20 Regardless of whether you personally might use any of these services, how much, if at all, do you think that on the whole, they would benefit the Triangle



#### **Service Improvement Priorities**

Wake Durham Orange Region

Q18A For the Triangle region, how important is it to have bus service running more often, to more places, for more hours a day and more days a week?

Very important	55%	59%	53%	55%
Somewhat important	27%	23%	29%	27%
Not very important	8%	8%	8%	8%
Not important at all	6%	5%	8%	6%
Not sure	4%	5%	2%	4%

Q18B For the Triangle region, how important is it to have a new service called "Bus Rapid Transit" running fast in their own lane separate from traffic, a service being planned for Raleigh & Chapel Hill?

Very important	45%	50%	39%	45%
Somewhat important	25%	21%	31%	26%
Not very important	14%	11%	12%	13%
Not important at all	11%	10%	14%	11%
Not sure	5%	8%	4%	5%

Q18C For the Triangle region, how important is it to provide peak hour commuter trains running next to I-40 between Garner and Durham through Cary, Raleigh, and Research Triangle Park?

50%	56%
22%	22%
10%	8%
12%	8%
6%	6%
	22% 10% 12%



Perceived Importance of Specific Transit Improvements

#### **Service Improvement Priorities**

Wake Durham Orange

<u>Region</u>

Q19A How likely is it that you personally would use very frequent bus service with good connections to almost all Triangle region destinations, for many hours a day seven days a week?

Very likely	19%	27%	23%	22%
Somewhat likely	33%	31%	33%	33%
Not likely	45%	38%	39%	42%
(VOL) Depends on the routes	0%	1%	2%	1%
Not sure	3%	3%	3%	3%

Q19B How likely is it that you personally would use Bus Rapid Transit running most of the route between downtown Raleigh and suburbs separated from traffic in separate lanes?

13%	15%
21%	27%
61%	52%
1%	1%
4%	5%
	61% 1%

Q19C How likely is it that you personally would use peak hour commuter trains running next to I-40 between Garner and Durham through Cary, Raleigh, and Research Triangle Park?

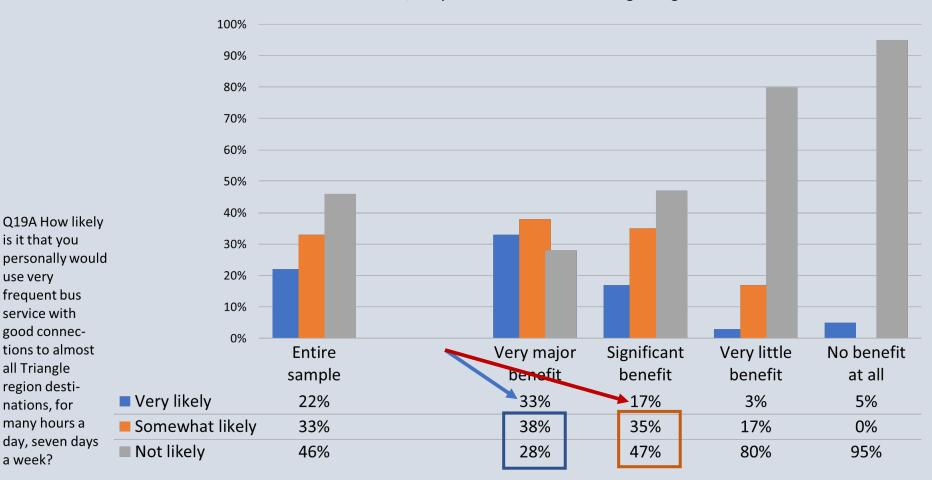
Research Triangle Park?				$\frown$
Very likely	21%	26%	16%	21%
Somewhat likely	26%	24%	20%	26%
Not likely	49%	43%	59%	49%
(VOL) Depends on the routes	1%	2%	3%	1%
Not sure	3%	5%	2%	3%



### Perceived Personal Use of Specific Transit Improvements

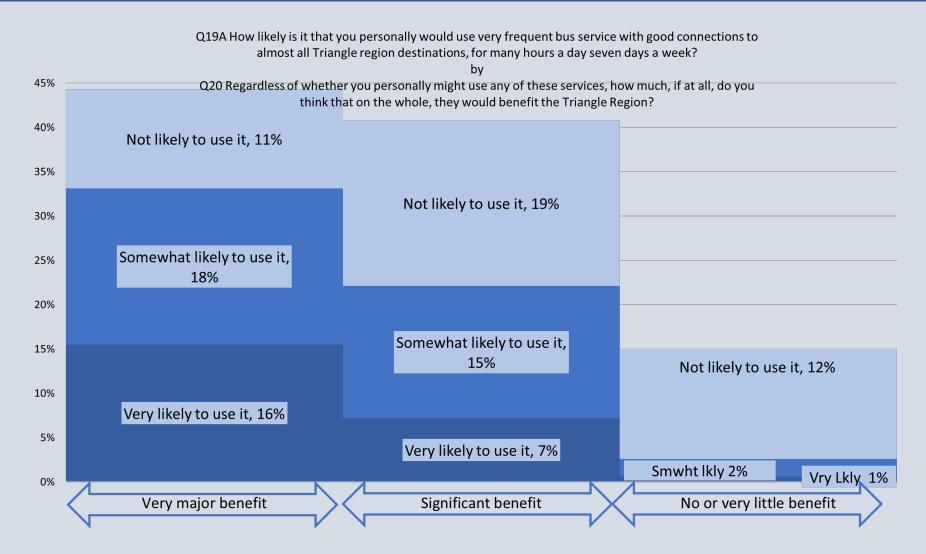
### Community Interest / Self-Interest

Q20 Regardless of whether you personally might use any of these services, how much, if at all, do you think that on the whole, they would benefit the Triangle Region?



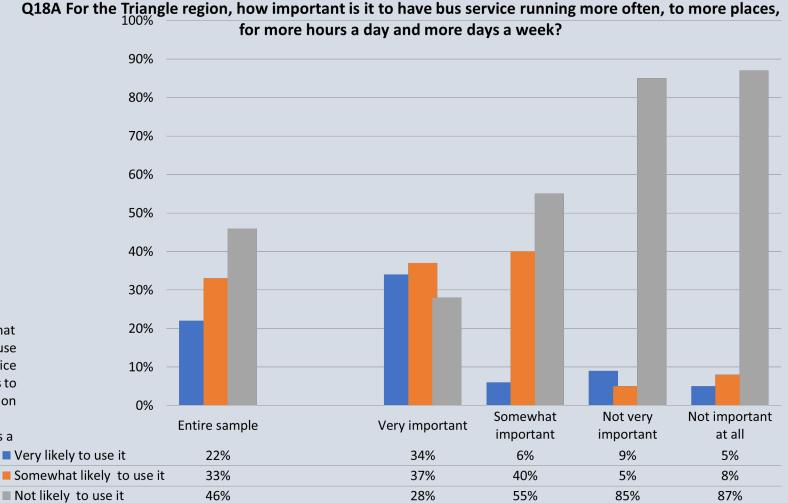


#### Community Interest / Self-Interest Percentages based on total adult population





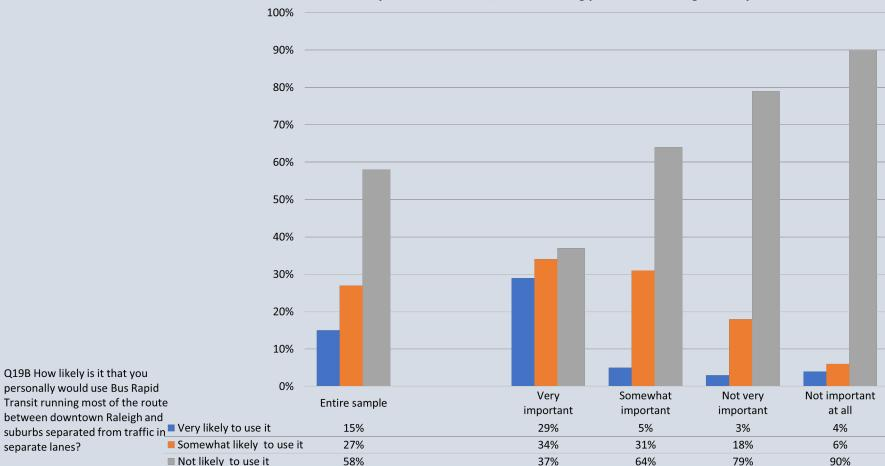
#### Self and Community Interest in Specific Services: Expanded Bus Service



Q19A How likely is it that you personally would use very frequent bus service with good connections to almost all Triangle region destinations, for many hours a day seven days a week?



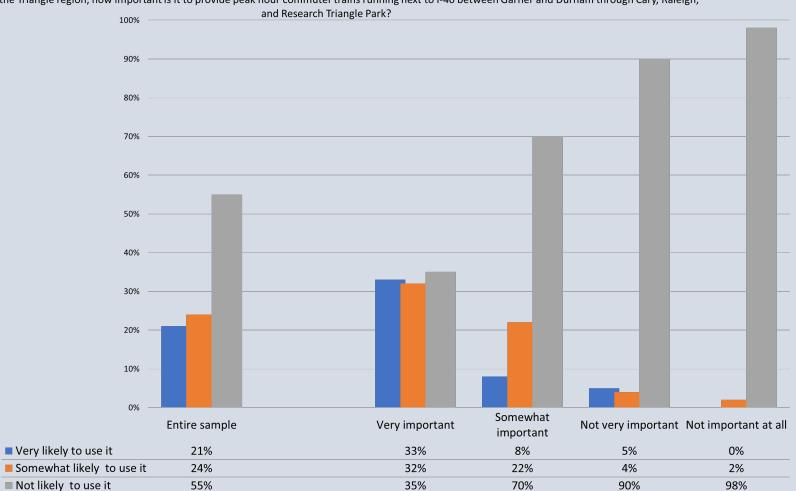
#### Self and Community Interest in Specific Services: BRT



Q18B For the Triangle region, how important is it to have a new service called "Bus Rapid Transit" running fast in their own lane separate from traffic, a service being planned for Raleigh & Chapel Hill?



#### Self and Community Interest in Specific Services: Commuter Rail Service



Q18C For the Triangle region, how important is it to provide peak hour commuter trains running next to I-40 between Garner and Durham through Cary, Raleigh,

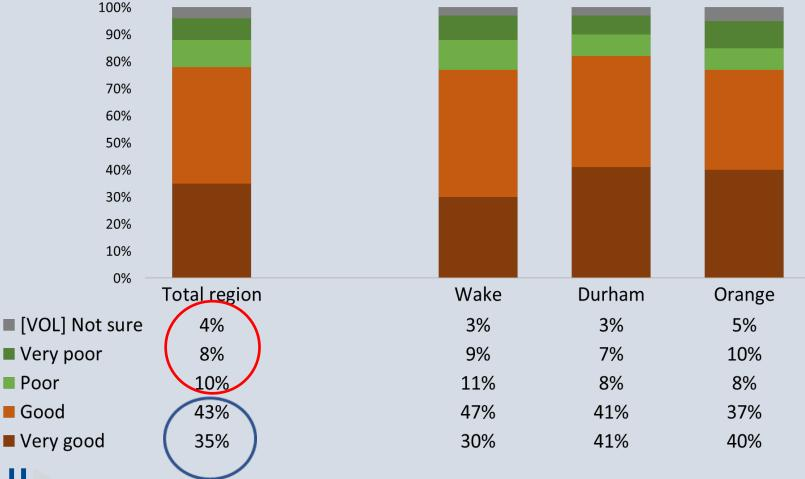
Q19C How likely is it that you personally would use peak hour commuter trains running next to I-40 between Garner and Durham through Cary, Raleigh, and Research Triangle Park?

# 5. Attitudes Toward Tax Funding of Public Transportation Improvements



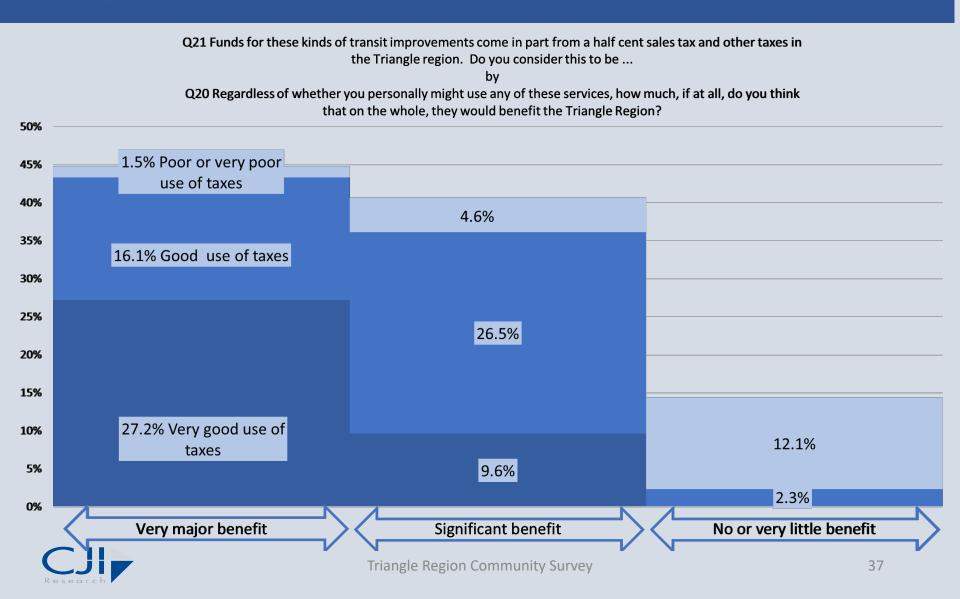
#### Use of Tax Dollars to Fund Transit Improvements

Q21 Funds for these kinds of transit improvements come in part from a half cent sales tax and other taxes in the Triangle Region. Do you consider this to be a very good use of tax dollars, a good use of tax dollars, a poor use of tax dollars or a very poor use of tax dollars?



Triangle Region Community Survey

The Dividing Line between Positive and Less Positive View of Taxes for Transit Improvement is between "Very major" and only "Significant" Benefit, not between Some Benefit and No Benefit



### 6. Public Transportation Market Profile

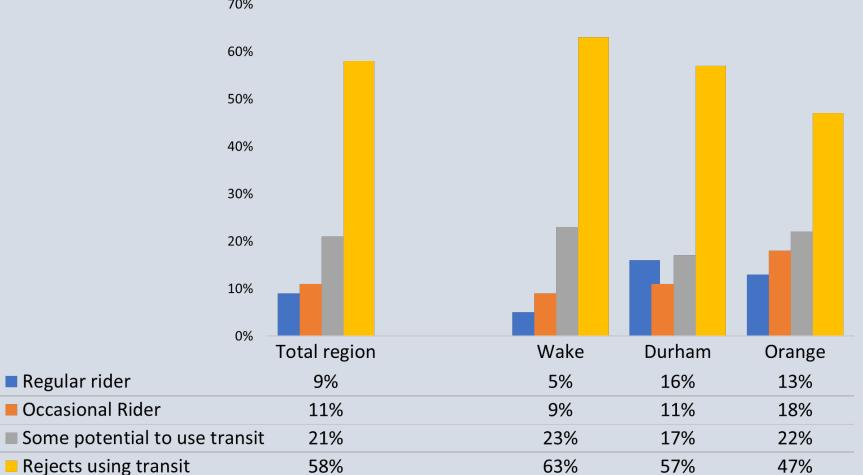


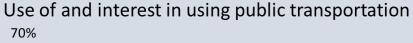
#### Reminder of the Market Index

- "Regular riders" include those who say they use public transportation for their most frequent local trip or who say they use public transportation at least once a month.
- Occasional riders are those who say they used public transportation in the past year, but less often than once a month.
- Those with some potential to use transit said that they would be very likely to use transit service once a month or more if service were "...within walking distance of home, ran every 15 minutes, and within a block or two before they needed to go."
  - In addition, however, this segment had to reject at least two of the three statements that
    - (Q16C) "It just takes too long to get places using public transportation,"
    - (Q16D) "I would not feel safe using the local public buses," and/or
    - (Q16E) "I just won't use the bus because I have a car."
    - Those passing that test were labeled as having "some potential to use transit."



#### Market Overview







#### Demographic profile of transit use and potential use

			Some				
	Total	Regular	Occasional	potential to	Rejects		
	region	rider	rider	use transit	using transit		
Q26 Ethnic self-identification							
White/Caucasian	58%	47%	55%	61%	59%		
African American	19%	23%	23%	17%	18%		
Hispanic	7%	12%	8%	4%	7%		
Asian	4%	4%	0%	6%	4%		
Multi-ethnic	2%	0%	5%	1%	3%		
Other	10%	14%	9%	11%	9%		

#### Q31 Do you identify yourself as male, female, or do you prefer not to answer?

Male	44%	44%	41%	48%	43%
Female	50%	46%	49%	47%	52%
Prefer not to answer	6%	10%	10%	5%	4%

#### Q32 Do you rent or own the home where you now live?

Rent	24%	39%	24%	25%	21%
Own	75%	59%	75%	75%	78%
Not sure	1%	2%	1%	0%	1%
Q33 Age group					
18-39	41%	49%	40%	34%	42%
40-59	43%	41%	47%	48%	40%
60+	16%	10%	12%	18%	18%
Q34 Income					
Less than \$20,000	6%	19%	9%	5%	4%
\$20,000 to \$34,999	8%	8%	11%	8%	8%
\$35,000 to \$49,999	11%	16%	14%	9%	11%
\$50,000 to \$74,999	16%	12%	15%	18%	16%
\$75,000 to \$100,000	19%	12%	14%	19%	21%
\$101,000 to \$124,999	12%	7%	9%	12%	14%
\$125,000 or more	27%	25%	29%	30%	26%

#### Market Demographic s

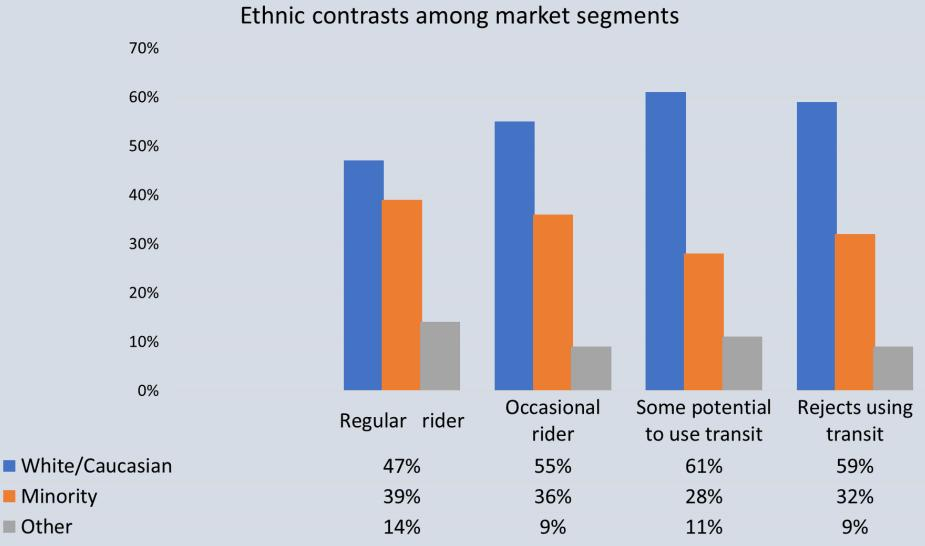


#### Ethnicity and the Transit Market

				Some	Rejects
	Total	Regular	Occasional	potential to	using
	region	rider	rider	use transit	transit
Q26 Ethnic self-ide	ntification	$\frown$			
White/Caucasian	58%	47%	55%	61%	59%
African American	19%	23%	23%	17%	18%
Hispanic	7%	12%	8%	4%	7%
Asian	4%	4%	0%	6%	4%
Multi-ethnic	2%	0%	5%	1%	3%
Other	10%	14%	9%	11%	9%



### Ethnicity

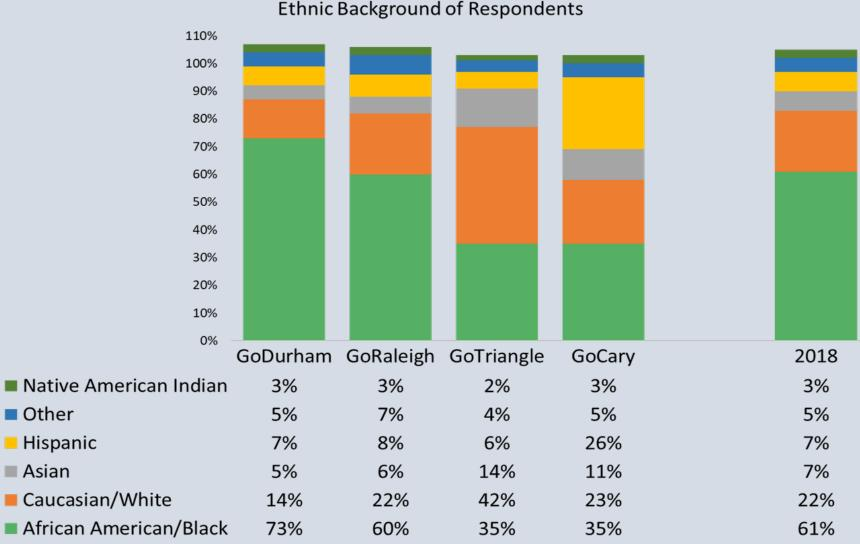




Other

Triangle Region Community Survey

#### A Reminder of How Different the Ridership is from the Public

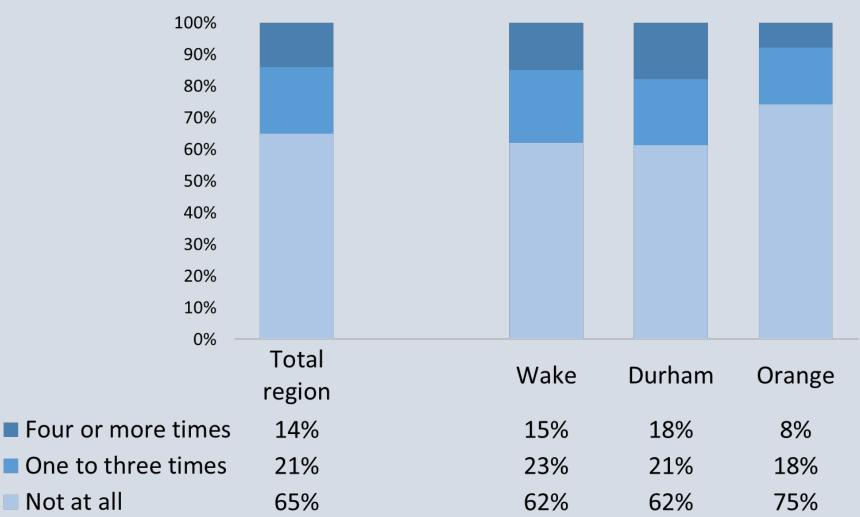




Other

Asian

#### Ridesharing

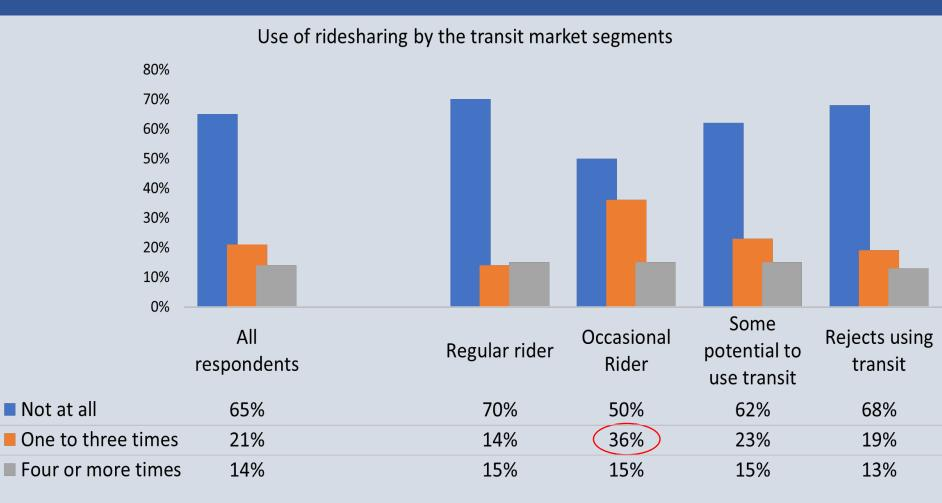


#### Use of Uber or Lyft in Triangle Region in past thirty days



Triangle Region Community Survey

### Use of Ridesharing by the Market Segments





### Community Survey, 2019 Triangle Region

